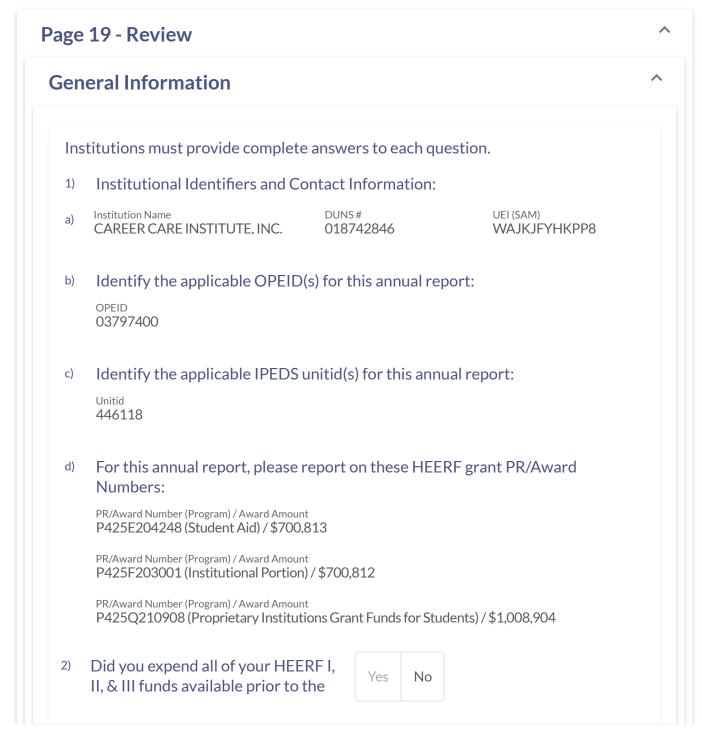
U.S. DEPARTMENT OF EDUCATION

**Education Stabilization Fund** 

ESF / ESF Reporting / HEER - 018742846 - Year Three - Page 19 - Review

# HEER Recipient Reporting Data Collection -Year Three

Submitted: vsantourian@ccicolleges.edu - 3/23/2023, 3:00:36 PM



# end of the reporting period, making

this your final annual report? If your institution did not expend all available HEERF grant funds by the end of the reporting period, and will not have any HEERF expenditures to report after the current reporting period, please respond "YES" indicating that this will be your final annual report.

# **Websites**

 $\wedge$ 

#### 3) Reporting on institution websites:

#### HEERF quarterly reporting webpage URL: a)

Quarterly Reporting URL https://ccicolleges.edu/cares-act-updates/

Student and Institutional Portion Reporting: Provide all active website b) URLs posted by your campus, or by the institution on behalf of your campus(es), as required by the public posting requirement from the May 13, 2021 notice in the Federal Register<sup>2</sup> for the student and institutional

portion including any active URLs that provide archived information.<sup>3</sup> Student and Institutional Portion URL https://ccicolleges.edu/cares-act-updates/

#### <sup>2</sup>See https://www.federalregister.gov/d/2021-10196

<sup>3</sup>Include active landing/portal page(s) for quarterly reporting webpage(s). In addition, report any active quarterly reporting webpage(s) not referenced or linked from landing or portal pages including those that were published prior to quarterly reporting guidance

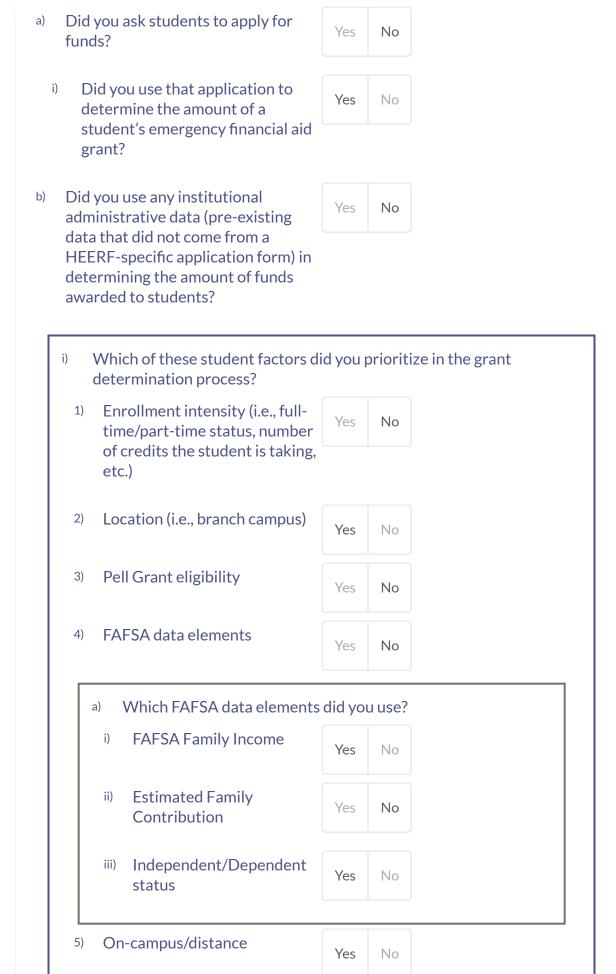
(https://www2.ed.gov/about/offices/list/ope/heerfquarterlyreport2022.pdf)

# **How Aid Helped** How has HEERF helped your institution and your students? 4)

HEERF enabled my institution to continue offering planned programs (i.e., a) programs of study listed in our course catalog) that were at risk of discontinuation due to pandemic-related factors

Strongly disagree	Disagree	Neutral	Agree	Strongly agree	N/A	Unable to Determine

	Disagree	Neutral	Agree	Strongly agree	N/A	Unable to Determin		
Strongly disagree	Disugree	Houtian	718100		1 4/7 4			
Net price refers to costs covered by students and their families and is calculated by adding tuition, fees, books, supplies, and living costs and subtracting grant and/or scholarship aid (e.g., Pell grants, school-based grants, merit scholarships)								
	c) HEERF enabled my institution to keep students enrolled by providing them with electronic devices and Internet access							
Strongly disagree	Disagree	Neutral	Agree	Strongly agree	N/A	Unable to Determine		
	g out due t	o panden		students enrol ed factors by p				
Strongly disagree	Disagree	Neutral	Agree	Strongly agree	N/A	Unable to Determine		
e) HEERF enabled my institution to keep faculty, staff, employees, and contractors at full salary levels who were at risk of unemployment due to pandemic-related factors								
Strongly disagree	Disagree	Neutral	Agree	Strongly agree	N/A	Unable to Determin		
f) HEERF enabled my institution to purchase COVID tests, health screening, and the healthcare needed to help students and faculty								
Strongly disagree	Disagree	Neutral	Agree	Strongly agree	N/A	Unable to Determine		
d Determinat	ion							
d Determinat	ion							



PM					- Year Three - Page 19 - Rev
	6) Or	-campus/off-campus living angements	Yes	No	
	7) Ac	ademic level	Yes	No	
	8) Ot	her	Yes	No	
c)	Did your institution use a specific methodology to calculate award Yes No				
	flowcha	that is captured in a t, set of equations, a or other documentation?			
	Upload PDF/MS Word document instructions, directions, or guidance. Include screenshots of relevant websites				
	The grantee has uploaded 2 file(s) in res			+ la : a	· + *
			oonse to Size		uestion. Last Modified
	File N heerf			e 6	
	File N heerf amou heerf	ame ii calculation of awarded	<b>Siz</b> 72.	e 6 7	Last Modified 3/17/2023, 11:48:38
Aid I	File N heerf amou heerf	ame ii calculation of awarded nts.pdf iii calculation of awarded nts.pdf	Size 72. KB 97.	e 6 7	Last Modified 3/17/2023, 11:48:38 AM 3/17/2023, 11:48:38
Aid I 6)	File N heerf amou heerf amou	ame ii calculation of awarded nts.pdf iii calculation of awarded nts.pdf tion your institution distribute tl	Size 72. КВ 97. КВ	e 6 7	Last Modified 3/17/2023, 11:48:38 AM 3/17/2023, 11:48:38 AM
	File N heerf amou heerf amou Distribu How did students	ame ii calculation of awarded nts.pdf iii calculation of awarded nts.pdf tion your institution distribute tl ?	Size 72. КВ 97. КВ	e 6 7	Last Modified 3/17/2023, 11:48:38 AM 3/17/2023, 11:48:38 AM

d)	Payment apps	Yes	No
e)	Other	Yes	No
mer	gency Grants - Guidance		
7)	Did your institution provide any instructions, directions, or guidance to students (e.g., FAQs) about the emergency financial aid grants upon disbursement?	Yes	No
	Upload PDF/MS Word document Include screenshots of relevant v		ons, directions, or guidance.
	The grantee has uploaded 2 file(s) in re	esponse to	this question.
	File Name	Size	Last Modified
	2021 06.15 memo heerf ii.pdf	286.5 KB	3/17/2023, 2:04:49 PM
	2022 01.31 memo heerf iii.pdf	140.5 KB	3/17/2023, 2:04:48 PM

# **Emergency Grants - Counts, Student, and Institution Funds**

- 8) What percentage of students received emergency grants and how much did students receive in emergency grants by fund type and student type? Note: Institutions must provide complete answers to each question.
- a) Complete the following table:

When IPEDS definitions apply (categories labeled with "(IPEDS categories)" in the form), use the same category for each student that is used to report to IPEDS. For the second and third annual HEERF reports (reporting on calendar years 2021 and 2022 in early 2022 and early 2023 respectively), if a student is not reported to IPEDS, for example because they are not enrolled for credit in courses that could lead to an award, then report that student under "Students not categorized in IPEDS." In the fourth, and fifth annual HEERF reports "Students not categorized in IPEDS" will no longer be an option in the form and institutions will need to track all of their students (regardless of if they would be included in IPEDS enrollment counts) and categorize them using the IPEDS classification methodology

ESF - ESF Reporting - HEER - 018742846 - Year Three - Page 19 - Review

**Emergency Financial Aid Grants Awarded to Students**: Report only disbursements related to Emergency Financial Aid Grants including using those grants to satisfy outstanding accounts. Any disbursements unrelated to Emergency Financial Aid Grants should not be included in the reported expenditures

Number of Students How many students were enrolled? (unduplicated count for the reporting period)

Number of Undergraduate<sub>6</sub> full-time<sub>8</sub> Pell grant recipients<sub>9</sub>

655

Number of Undergraduate<sub>6</sub> full-time<sub>8</sub> Non-Pell grant recipients<sub>10</sub>

298

Number of Undergraduate<sub>6</sub> part-time Pell grant recipients

0

Number of Undergraduate<sub>6</sub> part-time Non-Pell grant recipients

0

Number of Graduate full-time recipients

0

Number of Graduate part-time recipients

0

Number of Other<sub>7</sub> recipients

0

### Total number of Students

953

Number of HEERF Student Recipients – Emergency Grants to Students (unduplicated) How many students received HEERF emergency financial aid grants?

ESF - ESF Reporting - HEER - 018742846 - Year Three - Page 19 - Review (unduplicated across all HEERF sections) Number of Undergraduate<sub>6</sub> full-time<sub>8</sub> Pell grant recipients<sub>9</sub> 324 Number of Undergraduate<sub>6</sub> full-time<sub>8</sub> Non-Pell grant recipients<sub>10</sub> 161 Number of Undergraduate<sub>6</sub> part-time Pell grant recipients 0 Number of Undergraduate<sub>6</sub> part-time Non-Pell grant recipients 0 Number of Graduate full-time recipients 0 Number of Graduate part-time recipients 0 Number of Other7 recipients 0 **Total number of Students** 485 HEERF (a)(1) Student Aid Portion Amount Disbursed What was the amount disbursed directly to students as Emergency Financial Aid Grants? Amount disbursed to Undergraduate<sub>6</sub> full-time<sub>8</sub> Pell grant recipients<sub>9</sub> \$0.00 Amount disbursed to Undergraduate<sub>6</sub> full-time<sub>8</sub> Non-Pell grant recipients<sub>10</sub>

### \$0.00

Amount disbursed to Undergraduate<sub>6</sub> part-time Pell grant recipients

\$0.00

Amount disbursed to<sub>6</sub> part-time Non-Pell grant recipients

\$0.00

Amount disbursed to Graduate full-time recipients

\$0.00

Amount disbursed to Graduate part-time recipients

\$0.00

Amount disbursed to Other7 recipients

\$0.00

Total amount disbursed to Students

\$0.00

HEERF (a)(1) Student Aid Portion Amount Disbursed

What was the amount of Emergency Financial Aid Grants applied to satisfy student's outstanding account balance upon receiving affirmative written consent from students to do so?

If funds were not used for this purpose, report \$0. Include only amounts that benefited students who directly received Emergency Financial Aid Grants.

Amount disbursed to Undergraduate<sub>6</sub> full-time<sub>8</sub> Pell grant recipients<sub>9</sub>

\$0.00

Amount disbursed to Undergraduate  $_6$  full-time  $_8$  Non-Pell grant recipients  $_{10}$ 

\$0.00

Amount disbursed to Undergraduate<sub>6</sub> part-time Pell grant recipients

\$ 0.00

Amount disbursed to Undergraduate<sub>6</sub> part-time Non-Pell grant recipients

\$0.00

Amount disbursed to Graduate full-time recipients

\$0.00

Amount disbursed to Graduate part-time recipients

\$0.00

Amount disbursed to Other<sub>7</sub> recipients

\$0.00

Total amount disbursed to Students

\$0.00

HEERF (a)(1) Institutional Portion Amount Disbursed What was the amount disbursed directly to students as Emergency Financial Aid Grants?

Amount disbursed to Undergraduate<sub>6</sub> full-time<sub>8</sub> Pell grant recipients<sub>9</sub>

\$0.00

Amount disbursed to Undergraduate<sub>6</sub> full-time<sub>8</sub> Non-Pell grant recipients<sub>10</sub>

\$0.00

Amount disbursed to Undergraduate<sub>6</sub> part-time Pell grant recipients

\$0.00

Amount disbursed to Undergraduate<sub>6</sub> part-time Non-Pell grant recipients

\$0.00

Amount disbursed to Graduate full-time recipients

2 PM	ESF - ESF Reporting - HEER - 018742846 - Year Three - Page 19 - Review
	\$ 0.00
	Amount disbursed to Graduate part-time recipients
	\$ 0.00
	Amount disbursed to Other <sub>7</sub> recipients
	\$ 0.00
	Total amount disbursed to Students
	\$0.00
	HEERF (a)(1) Institutional Portion Amount Disbursed What was the amount of Emergency Financial Aid Grants applied to satisfy student's outstanding account balances upon receiving affirmative written consent from students to do so? If funds were not used for this purpose, report \$0. Include only amounts that benefited students who directly received Emergency Financial Aid Grants. If funds were used to discharge account balances as lost revenue using institutional funds without affirmative written consent, do not report here, report in 9b as unpaid student accounts receivable or other student account debts.
	Amount disbursed to Undergraduate <sub>6</sub> full-time <sub>8</sub> Pell grant recipients <sub>9</sub> \$ 0.00
	Amount disbursed to Undergraduate $_6$ full-time $_8$ Non-Pell grant recipients $_{10}$ \$ 0.00
	Amount disbursed to Undergraduate <sub>6</sub> part-time Pell grant recipients \$ 0.00
	Amount disbursed to Undergraduate <sub>6</sub> part-time Non-Pell grant recipients \$ 0.00
	Amount disbursed to Graduate full-time recipients
	\$ 0.00

#### Amount disbursed to Graduate part-time recipients

\$0.00

Amount disbursed to Other7 recipients

\$0.00

### Total amount disbursed to Students

\$0.00

<sup>6</sup>For students in both undergraduate and graduate categories, classify as a graduate student.

<sup>7</sup>Students that are not considered undergraduate or graduate students, for example, non-credit students.

<sup>8</sup>For students who had multiple enrollment intensities, classify as full-time.

<sup>9</sup>Designate the student as a Pell grant recipient if the student was a Pell grant recipient at any time within the applicable reporting period.

<sup>10</sup>Includes non-FAFSA filers.

# Emergency Grants - (a)(2), (a)(3), and (a)(4) Funds

~

8) What percentage of students received emergency grants and how much did students receive in emergency grants by fund type and student type? Note: Institutions must provide complete answers to each question.

#### a) Complete the following table:

When IPEDS definitions apply (categories labeled with "(IPEDS categories)" in the form), use the same category for each student that is used to report to IPEDS. For the second and third annual HEERF reports (reporting on calendar years 2021 and 2022 in early 2022 and early 2023 respectively), if a student is not reported to IPEDS, for example because they are not enrolled for credit in courses that could lead to an award, then report that student under "Students not categorized in IPEDS." In the fourth, and fifth annual HEERF reports "Students not categorized in IPEDS" will no longer be an option in the form and institutions will need to track all of their students (regardless of if they would be included in IPEDS enrollment counts) and categorize them using the IPEDS classification methodology

**Emergency Financial Aid Grants Awarded to Students**: Report only disbursements related to Emergency Financial Aid Grants including using those grants to satisfy outstanding accounts. Any disbursements unrelated to Emergency Financial Aid Grants should not be included in the reported expenditures

HEERF (a)(4) Amount Disbursed (Proprietary Institution Grant Funds for Students) What was the amount disbursed directly to students as Emergency Financial Aid Grants?

If funds were not used for this purpose, report \$0.

Amount disbursed to Undergraduate<sub>6</sub> full-time<sub>8</sub> Pell grant recipients<sub>9</sub>

\$497,362.41

Amount disbursed to Undergraduate<sub>6</sub> full-time<sub>8</sub> Non-Pell grant recipients<sub>10</sub>

\$189,235.42

Amount disbursed to Undergraduate<sub>6</sub> part-time Pell grant recipients

\$0.00

Amount disbursed to Undergraduate<sub>6</sub> part-time Non-Pell grant recipients

\$0.00

Amount disbursed to Graduate full-time recipients

\$0.00

Amount disbursed to Graduate part-time recipients

\$0.00

Amount disbursed to Other7 recipients

\$0.00

### Total amount disbursed to Students

\$686,597.83

HEERF (a)(4) Amount Disbursed (Proprietary Institution Grant Funds for Students) What was the amount of Emergency Financial Aid Grants applied to satisfy student's outstanding account balance upon receiving affirmative written consent from students to do so? If funds were not used for this purpose, report \$0. Amount disbursed to Undergraduate<sub>6</sub> full-time<sub>8</sub> Pell grant recipients<sub>9</sub>

\$8,050.65

Amount disbursed to Undergraduate<sub>6</sub> full-time<sub>8</sub> Non-Pell grant recipients<sub>10</sub>

\$4,129.47

Amount disbursed to Undergraduate<sub>6</sub> part-time Pell grant recipients

\$0.00

Amount disbursed to Undergraduate<sub>6</sub> part-time Non-Pell grant recipients

\$0.00

Amount disbursed to Graduate full-time recipients

\$0.00

Amount disbursed to Graduate part-time recipients

\$0.00

Amount disbursed to Other<sub>7</sub> recipients

\$0.00

Total amount disbursed to Students

\$12,180.12

<sup>6</sup>For students in both undergraduate and graduate categories, classify as a graduate student.

<sup>7</sup>Students that are not considered undergraduate or graduate students, for example, non-credit students.

<sup>8</sup>For students who had multiple enrollment intensities, classify as full-time.

<sup>9</sup>Designate the student as a Pell grant recipient if the student was a Pell grant recipient at any time within the applicable reporting period.

<sup>10</sup>Includes non-FAFSA filers.

<sup>13</sup>Do NOT include funds from the Institutional Resilience and Expanded Postsecondary Opportunity (IREPO) funds as part of this annual performance report.

# **Emergency Grants - Min/Max, Calculated Totals, and Averages**

8) What percentage of students received emergency grants and how much did students receive in emergency grants by fund type and student type? Note: Institutions must provide complete answers to each question.

### a) Complete the following table:

When IPEDS definitions apply (categories labeled with "(IPEDS categories)" in the form), use the same category for each student that is used to report to IPEDS. For the second and third annual HEERF reports (reporting on calendar years 2021 and 2022 in early 2022 and early 2023 respectively), if a student is not reported to IPEDS, for example because they are not enrolled for credit in courses that could lead to an award, then report that student under "Students not categorized in IPEDS." In the third, fourth, and fifth annual HEERF reports "Students not categorized in IPEDS" will no longer be an option in the form and institutions will need to track all of their students (regardless of if they would be included in IPEDS enrollment counts) and categorize them using the IPEDS classification methodology

**Emergency Financial Aid Grants Awarded to Students**: Report only disbursements related to Emergency Financial Aid Grants including using those grants to satisfy outstanding accounts. Any disbursements unrelated to Emergency Financial Aid Grants should not be included in the reported expenditures

Minimum and maximum award

Minimum (non-zero amount) combined (combined across HEERF funds) amount awarded to any one student who received any HEERF funds.

Amount disbursed to Undergraduate<sub>6</sub> full-time<sub>8</sub> Pell grant recipients<sub>9</sub>

\$385.80

Amount disbursed to Undergraduate<sub>6</sub> full-time<sub>8</sub> Non-Pell grant recipients<sub>10</sub>

\$385.80

Amount disbursed to Undergraduate<sub>6</sub> part-time Pell grant recipients

\$0.00

Amount disbursed to Undergraduate<sub>6</sub> part-time Non-Pell grant recipients

\$0.00

Amount disbursed to Graduate full-time recipients

\$0.00

Amount dis	bursed to Graduate part-time recipients
\$ 0.00	
Amount dis	bursed to Other <sub>7</sub> recipients
\$ 0.00	
Overall Mir	nimum
\$385.80	
Maximun	and maximum award n combined (combined across HEERF funds) amount awarded to any one vho received any HEERF funds.
Amount dis	bursed to Undergraduate <sub>6</sub> full-time <sub>8</sub> Pell grant recipients <sub>9</sub>
\$ 3,510.43	
Amount dis	bursed to Undergraduate $_6$ full-time $_8$ Non-Pell grant recipients $_{10}$
\$ 2,075.29	
Amount dis	bursed to Undergraduate <sub>6</sub> part-time Pell grant recipients
\$ 0.00	
Amount dis	bursed to Undergraduate <sub>6</sub> part-time Non-Pell grant recipients
\$ 0.00	
Amount dis	bursed to Graduate full-time recipients
\$0.00	
Amount dis	bursed to Graduate part-time recipients
\$0.00	
Amount dis	bursed to Other <sub>7</sub> recipients

#### \$ 0.00 Overall Maximum

\$3,510.43

HEERF Amount of Grants Disbursed What was the amount of grants disbursed to students through all HEERF funds?

Amount disbursed to Undergraduate<sub>6</sub> full-time<sub>8</sub> Pell grant recipients<sub>9</sub>

\$505,413.06

Amount disbursed to Undergraduate<sub>6</sub> full-time<sub>8</sub> Non-Pell grant recipients<sub>10</sub>

\$193,364.89

Amount disbursed to Undergraduate<sub>6</sub> part-time Pell grant recipients

\$0.00

Amount disbursed to Undergraduate<sub>6</sub> part-time Non-Pell grant recipients

\$0.00

Amount disbursed to Graduate full-time recipients

\$0.00

Amount disbursed to Graduate part-time recipients

\$0.00

Amount disbursed to Other<sub>7</sub> recipients

\$0.00

Total amount disbursed to Students

\$698,777.95

Average HEERF Amount Awarded Among students who received HEERF emergency financial aid grants, what was the average award amount per student?

Amount disbursed to Undergraduate<sub>6</sub> full-time<sub>8</sub> Pell grant recipients<sub>9</sub>

\$1,559.92

Amount disbursed to Undergraduate  $_6$  full-time  $_8$  Non-Pell grant recipients  $_{10}$ 

\$1,201.02

Amount disbursed to Undergraduate<sub>6</sub> part-time Pell grant recipients

Amount disbursed to Undergraduate<sub>6</sub> part-time Non-Pell grant recipients

Amount disbursed to Graduate full-time recipients

Amount disbursed to Graduate part-time recipients

Amount disbursed to Other7 recipients

Total amount disbursed to Students

\$1,440.78

<sup>6</sup>For students in both undergraduate and graduate categories, classify as a graduate student.

<sup>7</sup>Students that are not considered undergraduate or graduate students, for example, non-credit students.

<sup>8</sup>For students who had multiple enrollment intensities, classify as full-time.

<sup>9</sup>Designate the student as a Pell grant recipient if the student was a Pell grant recipient at any time within the applicable reporting period.

<sup>10</sup>Includes non-FAFSA filers.

8)	What percentage of students received emergency grants and how much did students receive in emergency grants by fund type and student type? <b>Note:</b> Institutions must provide complete answers to each question.
b)	Among the students enrolled in your institution, how many were NOT Title IV eligible throughout their enrollment during the reporting period? Enrolled Students Not Eligible 23
	Based on the Department's Final Regulations issued on May 14, 2021 (86 FR 26608, available at https://www.federalregister.gov/d/2021-10190), students are not required to be eligible for Title IV student financial aid in order to receive HEERF emergency financial aid grants. Title IV eligibility for this question is based on the number of students for whom the institution has received an Institutional Student Information Record (ISIR) plus the number of students who completed any alternative form developed by the institution. In reporting these data, students should be classified as Title IV eligible if they were determined to be Title IV eligible at any point during the reporting period.
i)	The percentage of students enrolled in your institution who were NOT Title IV eligible throughout their enrollment during the reporting period is Percentage of Enrolled Students Not Eligible 2.41%
c)	Among students who received emergency financial aid grants, how many were NOT Title IV eligible throughout their enrollment during the reporting period Students Not Eligible Who Received Grants 9
i)	The percentage of students who received emergency financial aid grants who were not Title IV eligible throughout their enrollment during the reporting period is Percentage of Students Not Eligible Who Received Grants 1.86%

What percentage of students received emergency grants and how much did 8) students receive in emergency grants by fund type and student type? Note: Institutions must provide complete answers to each question.

An	nerican Indian or Alaska Native
Enr	olled student count (unduplicated)
2	
	nber of students who received at least one Emergency Financial Aid Grant duplicated)
0	
	at was the total amount of Emergency Financial Aid Grants disbursed to dents through all HEERF funds?
\$0.	00
Ave	rage HEERF Amount Awarded
Ave	rage HEERF Amount Awarded
As	an
As	
As	an
As Enr 98 Nu	an
As Enr 98 Nu	an olled student count (unduplicated) nber of students who received at least one Emergency Financial Aid Grant
As Enr 98 Nu (un 69 Wh	an olled student count (unduplicated) nber of students who received at least one Emergency Financial Aid Grant

Average HEERF Amount Awarded

PM	ESF - ESF Reporting - HEER - 018742846 - Year Three - Page 19 - Review
\$1,446.60	
Black or African /	American
Enrolled student cou	nt (unduplicated)
176	
Number of students v (unduplicated)	who received at least one Emergency Financial Aid Grant
80	
What was the total ar students through all h	mount of Emergency Financial Aid Grants disbursed to HEERF funds?
\$ 111,616.32	
Average HEERF Amo	unt Awarded
\$1,395.20	
Hispanic/Latino	
Enrolled student cou	nt (unduplicated)
559	
Number of students v (unduplicated)	who received at least one Emergency Financial Aid Grant
273	
What was the total an students through all h	mount of Emergency Financial Aid Grants disbursed to HEERF funds?
\$ 397,109.78	
Average HEERF Amo	unt Awarded
\$1,454.61	

# Native Hawaiian or Other Pacific Islander Enrolled student count (unduplicated) 10 Number of students who received at least one Emergency Financial Aid Grant (unduplicated) 6 What was the total amount of Emergency Financial Aid Grants disbursed to students through all HEERF funds? \$9.971.80 Average HEERF Amount Awarded \$1,661.97 White Enrolled student count (unduplicated) 95 Number of students who received at least one Emergency Financial Aid Grant (unduplicated) 50 What was the total amount of Emergency Financial Aid Grants disbursed to students through all HEERF funds? \$71,303.05 Average HEERF Amount Awarded \$1,426.06

Two or more races

### Enrolled student count (unduplicated)

12

Number of students who received at least one Emergency Financial Aid Grant (unduplicated)

6

What was the total amount of Emergency Financial Aid Grants disbursed to students through all HEERF funds?

\$8,576.01

Average HEERF Amount Awarded

\$1,429.34

Race/ethnicity unknown

Enrolled student count (unduplicated)

1

Number of students who received at least one Emergency Financial Aid Grant (unduplicated)

1

What was the total amount of Emergency Financial Aid Grants disbursed to students through all HEERF funds?

\$385.80

Average HEERF Amount Awarded

\$385.80

### Nonresident alien

Enrolled student count (unduplicated)

0	
	er of students who received at least one Emergency Financial Aid Grant plicated)
0	
	was the total amount of Emergency Financial Aid Grants disbursed to nts through all HEERF funds?
Avera	ge HEERF Amount Awarded
Stud	ents not categorized in IPEDS
Enroll 0	ed student count (unduplicated)
	er of students who received at least one Emergency Financial Aid Grant plicated)
0	
	was the total amount of Emergency Financial Aid Grants disbursed to nts through all HEERF funds?
\$ 0.00	
Avera	ge HEERF Amount Awarded

# **Emergency Grants – Gender and Age**

 $\checkmark$ 

- 8) What percentage of students received emergency grants and how much did students receive in emergency grants by fund type and student type? *Note: Institutions must provide complete answers to each question.*
- e) What number of students were enrolled, what number received emergency grants, and how much grant aid did the students receive by IPEDS gender categories?

Men

Enrolled student count (unduplicated)

167

Number of students who received at least one Emergency Financial Aid Grant (unduplicated)

85

What was the total amount of grants disbursed to students through all HEERF funds?

\$118,398.80

Average HEERF Amount Awarded

\$1,392.93

Women

Enrolled student count (unduplicated)

786

Number of students who received at least one Emergency Financial Aid Grant (unduplicated)

400

What was the total amount of grants disbursed to students through all HEERF funds?

\$580,379.15

#### Average HEERF Amount Awarded

\$1,450.95

Students not categorized in IPEDS

Enrolled student count (unduplicated)

0

Number of students who received at least one Emergency Financial Aid Grant (unduplicated)

0

What was the total amount of grants disbursed to students through all HEERF funds?

\$0.00

Average HEERF Amount Awarded

f) What number of students were enrolled, what number received emergency grants and how much grant aid did the students receive by IPEDS age categories?

Institutions should follow IPEDS Fall enrollment guidelines (https://nces.ed.gov/ipeds/use-the-data/surveycomponents/8/fall-enrollment) for when to capture a student's age. For example, institutions operating on a traditional academic year calendar (semester, trimester, quarter, or 4-1-4) report Fall enrollment as of the institution's official fall reporting date or October 15. Institutions operating on a calendar that differs by program or that enrolls students on a continuous basis (referred to as program reporters) report Fall enrollment as students enrolled any time during the period August 1 and October 31.

### Ages 25 and older

### Enrolled student count (unduplicated)

580

Number of students who received at least one Emergency Financial Aid Grant (unduplicated)

334

What was the total amount of grants disbursed to students through all HEERF funds?

\$477,528.94

### Average HEERF Amount Awarded

\$1,429.73

# Ages 24 and younger

Enrolled student count (unduplicated)

373

Number of students who received at least one Emergency Financial Aid Grant (unduplicated)

151

What was the total amount of grants disbursed to students through all HEERF funds?

\$221,249.01

Average HEERF Amount Awarded

\$1,465.23

Age not available in administrative records (e.g., IPEDS, FAFSA, etc.)

Enrolled student count (unduplicated)

0

Number of students who received at least one Emergency Financial Aid Grant (unduplicated)

	E31 - 1	ESF Reporting - HEER - 018742846	- fear fillee - Fage 19 - Review			
0						
What v funds?	vas the total amount of	f grants disbursed to stud	dents through all HEERF			
\$0.00						
Averag	erage HEERF Amount Awarded					
nstitut	tional Expenditure	25				
9) In:	stitutional expenditure	'S				
	Provide the total amour period on each of the fo		ded during the reporting			
	Providing additional Er	mergency Financial Aid C	Grants to students.			
	Amount in (a)(1) institutional d \$0.00	Amount in (a)(2) dollars, if appli \$0.00	Amount in (a)(3) dollars, if appli \$0.00			
	Explanatory Notes All (a)(1) institutional fui annual report.	nds were expended and repo	orted on the second			
		ncial Aid Grants to cover osts such as debt forgive	-			
	tuition, or rees.					
	Amount in (a)(1) institutional d \$0.00	Amount in (a)(2) dollars, if appli \$0.00	Amount in (a)(3) dollars, if appli \$0.00			

4	al d Amount in (a)(2) do		(3) dollars, if appli
\$ 0.00 Explanatory Notes	\$ 0.00	\$ 0.00	
	al funds were expend	led and reported on the	e second
-		onal technology hard or covering the adde	
Amount in (a)(1) institutiona \$ 0.00	al d Amount in (a)(2) dc \$ 0.00	ollars, if appli Amount in (a) \$ 0.00	(3) dollars, if appli
Explanatory Notes All (a)(1) institution annual report.	ial funds were expend	ded and reported on the	e second
or faculty to transi	ition to an online e		
Amount in (a)(1) institutiona \$ 0.00	al d Amount in (a)(2) dc \$ 0.00	illars, if appli Amount in (a) \$ 0.00	l(3) dollars, if appli
Explanatory Notes All (a)(1) institution annual report.	al funds were expend	ded and reported on the	e second
-		s due to dormitory cl lent per room; subsid	
	•	sity; paying for hotel	s or other
housing costs to re off-campus housin travel expenses fo	ng for students who r students who nee ions or campus int	ed to leave campus e	

Subsidizing food service to reduce density in eating facilities, to provide pre-packaged meals, or to add hours to food service operations to accommodate social distancing.

Amount in (a)(1) institutional d... Amount in (a \$ 0.00 \$ 0.00

Amount in (a)(2) dollars, if appli... \$ 0.00

Amount in (a)(3) dollars, if appli... \$ 0.00 Explanatory Notes All (a)(1) institutional funds were expended and reported on the second annual report.

# Costs related to operating additional class sections to enable social distancing, such as those for hiring more instructors and increasing campus hours of operations.

Amount in (a)(1) institutional d... 0.00

Amount in (a)(2) dollars, if appli... \$ 0.00 Amount in (a)(3) dollars, if appli... \$ 0.00

**Explanatory Notes** 

All (a)(1) institutional funds were expended and reported on the second annual report.

#### Construction, Renovation, and Real Property Projects.

The Consolidated Appropriations Act, 2022 (P.L. 117-103), signed into law by President Biden on March 15, 2022, expanded the allowable uses of funds for IHEs that received funds under the HEERF (a)(2) programs (ALN 84.425J; T84.425K; 84.425L; 84.425M). Specifically, IHEs that received HEERF (a)(2) grant funds now may expend them on the acquisition of real property, renovations, or construction related to preventing, preparing for, and responding to the coronavirus. Before commencing any renovations, construction, or real property projects supported by HEERF (a) (2) grant funds, grantees must receive approval for the project from the Department. Include in explanatory notes, title(s) of construction, renovation, and real property projects.

Amount in (a)(2) dollars, if applicable \$

Purchasing, leasing, or renting additional instructional equipment and supplies (such as laboratory equipment or computers) to reduce the number of students sharing equipment or supplies during a single class period and to provide time for disinfection between uses.

Amount in (a)(1) institutional d...Amount in (a)(2) dollars, if appli...Amount in (a)(3) dollars, if appli...\$ 0.00\$ 0.00\$ 0.00

Explanatory Notes All (a)(1) institutional funds were expended and reported on the second annual report.

Purchasing faculty and staff training in online instruction; or paying additional funds to staff who are providing training in addition to their regular job responsibilities.

Amount in (a)(1) institutional d...Amount in (a)(2) dollars, if appli...Amount in (a)(3) dollars, if appli...\$ 0.00\$ 0.00\$ 0.00



Purchasing, leasing, or renting additional equipment or software to enable distance learning, or upgrading campus wi-fi access or extending open networks to parking lots or public spaces, etc.

Amount in (a)(1) institutional d... 0.00

Amount in (a)(2) dollars, if appli... 0.00

Amount in (a)(3) dollars, if appli... \$ 0.00

Explanatory Notes All (a)(1) institutional funds were expended and reported on the second annual report.

# Implementing evidence-based practices to monitor and suppress coronavirus in accordance with public health guidelines.

Include campus safety and operations activities here. To the extent that campus safety and operations were not evidence-based, describe those activities in the explanatory notes field.

Amount in (a)(1) institutional d	Amount in (a)(2) dollars, if appli	Amount in (a)(3) dollars, if appli
\$ 0.00	\$ 0.00	\$ 0.00

Explanatory Notes All (a)(1) institutional funds were expended and reported on the second annual report.

Conducting direct outreach to financial aid applicants about the opportunity to receive a financial aid adjustment due to the recent unemployment of a family member or independent student, or other circumstances, described in section 479A of the Higher Education Act of 1965.

Amount in (a)(1) institutional d...Amount in (a)(2) dollars, if appli...Amount in (a)(3) dollars, if appli...\$ 0.00\$ 0.00\$ 0.00

Explanatory Notes All (a)(1) institutional funds were expended and reported on the second annual report.

#### Replacing lost revenue from all sources.

Please see the Department's HEERF Lost Revenue FAQs (March 19, 2021) for more information regarding what may be appropriately included in an estimate of lost revenue.

3:02 PM	ESF - ESF Reporting - HEER - 018742846 - Year Three - Page 19 - Review						
	Amount in (a)(1) institutional d \$ 0.00	Amount in (a)(2) dollars, if appli \$ 0.00	Amount in (a)(3) dollars, if appli \$ 0.00				
	Explanatory Notes All (a)(1) institutional fur annual report.	nds were expended and repo	orted on the second				
	Other Uses of (a)(1) Ins	titutional Portion funds.					
	Amount in (a)(1) institutional d \$ 0.00						
	Explanatory Notes All (a)(1) institutional fur annual report.	nds were expended and repo	orted on the second				
	Other uses of (a)(2) or (	(a)(3) funds, if applicable.					
		Amount in (a)(2) dollars, if appli \$ 0.00	Amount in (a)(3) dollars, if appli \$ 0.00				
	Explanatory Notes		11-				
	Annual Institutional Ex	penditures for each Prog	gram				
	Amount in (a)(1) institutional d \$0.00	Amount in (a)(2) dollars, if appli \$0.00	Amount in (a)(3) dollars, if appli \$0.00				
	Total of Institutional A	nnual Expenditures					
	Amount in all institutional dollars \$0.00						
Lost	Revenue		~				
b)	from each of the following	g SOURCES: described in Question 3 of the HEEP	above came from revenue lost RF Lost Revenue FAQs (March 19, 2021, uefaqs.pdf).				

Academic Resources Estimated Amount \$ 0.00	stu acc oth acc deb (inc tuit and ins cha	cluding tion, fees, d titutional arges) nated Amount	Room a board Estimated \$ 0.00		Enrollment declines, including reduced tuition, fees and institutiona charges Estimated Amour \$ 0.00	5, 1	Supported research Estimated Amount \$ 0.00	
Summer terms and camps		Auxiliary se sources	ervices	Cancell ancillar	led y events		ruption of od service	
Estimated Amount		Estimated Amou	nt	Estimated /	Amount	Estin	nated Amount	

Estimated Amount \$0.00

### Dormitory services

**Estimated Amount** \$0.00

\$0.00

# Childcare services

Estimated Amount \$0.00

Use of facilities or Bookstore venues, including external events such as weddings, receptions, or conferences (other than facilities associated with

sectarian instruction or religious worship)

Estimated Amount

\$0.00

\$0.00

**Estimated Amount** \$0.00

revenue

Estimated Amount \$0.00

Parking revenue	Lease revenue	Royalties	Other operating
Estimated Amount \$ 0.00	Estimated Amount \$ 0.00	Estimated Amount <b>\$ 0.00</b>	revenue Estimated Amount
			\$ 0.00
Total (a)(1) lost revenue funds	Total (a)(2) lost revenue funds	Total (a)(3) lost revenue funds	TOTAL LOST REVENUE
revenue runus	revenue runus	revenue runus	HEERF
\$ 0.00	\$0.00	\$0.00	¢0.00
			\$0.00
			Estimated amounts need to sum to amounts reported in 9a
nrollment - Acad	lemic		
<sup>10)</sup> Provide the und a degree/certific enrollment stat	uplicated count of s cate seeking studen us at the end report	t within the reporting	nrolled at least once a g period and their statuses (completed
<sup>10)</sup> Provide the und a degree/certific enrollment state withdrawn, and enrolled.	uplicated count of s cate seeking studen us at the end report still enrolled) need t	t within the reporting ing period. The three	nrolled at least once a g period and their statuses (completed number of students
<ul> <li>Provide the und a degree/certific enrollment state withdrawn, and enrolled.</li> <li>Enrollment state</li> <li>a) Complete</li> <li>Academic lev</li> </ul>	uplicated count of s cate seeking studen us at the end report still enrolled) need t atus for all degre e the following table	t within the reporting ing period. The three to add up to the total <b>ee/certificate-se</b> for the applicable re	nrolled at least once a g period and their statuses (completed number of students
<ul> <li>Provide the und a degree/certific enrollment state withdrawn, and enrolled.</li> <li>Enrollment state</li> <li>Academic lev UNDERG</li> </ul>	uplicated count of s cate seeking studen us at the end report still enrolled) need t atus for all degre the following table el iRADUATE STU	t within the reporting ing period. The three to add up to the total <b>ee/certificate-se</b> for the applicable re	prolled at least once a g period and their statuses (completed number of students <b>eking stude</b>

Degree/Cert Seeking Students 953

Number of degree/cert. seeking students who completed a program at your institution

Students Completed 334

# Number of degree/cert. seeking students who did not complete but were still enrolled at your institution

Students Did Not Complete 437

Number of degree/cert. seeking students who did not complete and withdrew from your institution

Students Withdrew 182

# Academic level GRADUATE STUDENTS

For students in both undergraduate and graduate categories, classify as a graduate student

#### Number of degree/certificate seeking students

Degree/Cert Seeking Students 0

# Number of degree/cert. seeking students who completed a program at your institution

Students Completed 0

# Number of degree/cert. seeking students who did not complete but were still enrolled at your institution

Students Did Not Complete 0

# Number of degree/cert. seeking students who did not complete and withdrew from your institution

Students Withdrew 0

### Pell grant status (undergraduates only) PELL GRANT RECIPIENTS

Designate the student as a Pell grant recipient if the student was a Pell grant recipient at any time within the applicable reporting period

### Number of degree/certificate seeking students

Degree/Cert Seeking Students 655

# Number of degree/cert. seeking students who completed a program at your institution

Students Completed 208

# Number of degree/cert. seeking students who did not complete but were still enrolled at your institution

Students Did Not Complete 324

# Number of degree/cert. seeking students who did not complete and withdrew from your institution

Students Withdrew 123

### Pell grant status (undergraduates only) NON-PELL GRANT RECIPIENTS

Designate the student as a Pell grant recipient if the student was a Pell grant recipient at any time within the applicable reporting period

#### Number of degree/certificate seeking students

Degree/Cert Seeking Students 298

# Number of degree/cert. seeking students who completed a program at your institution

Students Completed 126

# Number of degree/cert. seeking students who did not complete but were still enrolled at your institution

Students Did Not Complete 113

# Number of degree/cert. seeking students who did not complete and withdrew from your institution

Students Withdrew 59

Enrollment intensity **PART-TIMF** 

For students who had multiple enrollment intensities, classify as full-time

#### Number of degree/certificate seeking students

Degree/Cert Seeking Students 0

# Number of degree/certificate seeking students who completed a program at your institution

 $\begin{array}{c} \text{Students Completed} \\ 0 \end{array}$ 

### Number of degree/certificate seeking students who did not complete but were still enrolled at your institution (i.e., last enrollment record at the end of the reporting period is not a withdraw record)

Students Did Not Complete 0

Number of degree/certificate seeking students who did not complete and withdrew from your institution (i.e., no completion record and the last enrollment record at the end of the reporting period is a withdraw record)

Students Withdrew  $\mathbf{0}$ 

# Enrollment intensity

### FULL-TIME

For students who had multiple enrollment intensities, classify as full-time

#### Number of degree/certificate seeking students

Degree/Cert Seeking Students 953

# Number of degree/certificate seeking students who completed a program at your institution

Students Completed 334

Number of degree/certificate seeking students who did not complete but were still enrolled at your institution (i.e., last enrollment record at the end of the reporting period is not a withdraw record)

 $\begin{array}{c} \text{Students Did Not Complete} \\ \textbf{437} \end{array}$ 

Number of degree/certificate seeking students who did not complete and withdrew from your institution (i.e., no completion record and the last enrollment record at the end of the reporting period is a withdraw record)

Students Withdrew 182

### **Enrollment - Race**

10) Provide the unduplicated count of students who were enrolled at least once as a degree/certificate seeking student within the reporting period and their enrollment status at the end reporting period. The three statuses (completed, withdrawn, and still enrolled) need to add up to the total number of students enrolled.

### **Current reporting year**

a) Complete the following table for the applicable reporting period

### Race/ethnicity (IPEDS categories) AMERICAN INDIAN OR ALASKA NATIVE

Degree/Cert Seeking Students 2

Students Completed 1

 $\mathbf{\wedge}$ 

ESF - ESF Reporting - HEER - 018742846 - Year Three - Page 19 - Review Students Did Not Complete Students Withdrew 0 Race/ethnicity (IPEDS categories) ASIAN Degree/Cert Seeking Students 98 Students Completed 48 Students Did Not Complete 40 Students Withdrew 10 Race/ethnicity (IPEDS categories) **BLACK OR AFRICAN AMERICAN** Degree/Cert Seeking Students 176 Students Completed 54 Students Did Not Complete 62

Students Withdrew 60

### Race/ethnicity (IPEDS categories) HISPANIC/LATINO

Degree/Cert Seeking Students 559

Students Completed 185

Students Did Not Complete 281

Students Withdrew 93

### Race/ethnicity (IPEDS categories) NATIVE HAWAIIAN OR OTHER PACIFIC ISLANDER

Degree/Cert Seeking Students 10

Students Completed 3

Students Did Not Complete 5

Students Withdrew 2

# Race/ethnicity (IPEDS categories) WHITE

Degree/Cert Seeking Students 95

Students Completed 37

Students Did Not Complete 44

Students Withdrew 14

Race/ethnicity (IPEDS categories) TWO OR MORE RACES

Degree/Cert Seeking Students 12

Students Completed 5

Students Did Not Complete	
4	
Students Withdrew	
3	
Race/ethnicity (IPEDS categories)	
RACE/ETHNICITY UNKNOWN	
Degree/Cert Seeking Students 1	
Students Completed 1	
Students Did Not Complete O	
Students Withdrew O	
Race/ethnicity (IPEDS categories) NONRESIDENT ALIEN Degree/Cert Seeking Students 0	
Students Completed O	
Students Did Not Complete O	
Students Withdrew O	

~

10) Provide the unduplicated count of students who were enrolled at least once as a degree/certificate seeking student within the reporting period and their enrollment status at the end reporting period. The three statuses (completed, withdrawn, and still enrolled) need to add up to the total number of students enrolled.

# **Current reporting year**

a) Complete the following table for the applicable reporting period

Gender (IPEDS categories) WOMEN

Number of degree/certificate seeking students

Degree/Cert Seeking Students 786

Number of degree/certificate seeking students who completed a program at your institution

Students Completed 282

Number of degree/certificate seeking students who did not complete but were still enrolled at your institution (i.e., last enrollment record at the end of the reporting period is not a withdraw record)

Students Did Not Complete 359

Number of degree/certificate seeking students who did not complete and withdrew from your institution (i.e., no completion record and the last enrollment record at the end of the reporting period is a withdraw record)

Students Withdrew 145

Gender (IPEDS categories) MEN

Number of degree/certificate seeking students

Degree/Cert Seeking Students 167

# Number of degree/certificate seeking students who completed a program at your institution

Students Completed 52

Number of degree/certificate seeking students who did not complete but were still enrolled at your institution (i.e., last enrollment record at the end of the reporting period is not a withdraw record)

Students Did Not Complete 78

Number of degree/certificate seeking students who did not complete and withdrew from your institution (i.e., no completion record and the last enrollment record at the end of the reporting period is a withdraw record)

Students Withdrew 37

### Age (IPEDS categories) AGES 25 AND OLDER

#### Number of degree/certificate seeking students

Degree/Cert Seeking Students 580

Number of degree/certificate seeking students who completed a program at your institution

Students Completed 238

Number of degree/certificate seeking students who did not complete but were still enrolled at your institution (i.e., last enrollment record at the end of the reporting period is not a withdraw record)

Students Did Not Complete 239

Number of degree/certificate seeking students who did not complete and withdrew from your institution (i.e., no completion record and the last enrollment record at the end of the reporting period is a withdraw record)

Students Withdrew 103

### Age (IPEDS categories) AGES 24 AND YOUNGER

#### Number of degree/certificate seeking students

Degree/Cert Seeking Students 373

Number of degree/certificate seeking students who completed a program at your institution

Students Completed 96

Number of degree/certificate seeking students who did not complete but were still enrolled at your institution (i.e., last enrollment record at the end of the reporting period is not a withdraw record)

Students Did Not Complete 198

Number of degree/certificate seeking students who did not complete and withdrew from your institution (i.e., no completion record and the last enrollment record at the end of the reporting period is a withdraw record)

Students Withdrew 79

Age (IPEDS categories) AGE NOT AVAILABLE IN ADMINISTRATIVE RECORDS (E.G., IPEDS, FAFSA, ETC.)

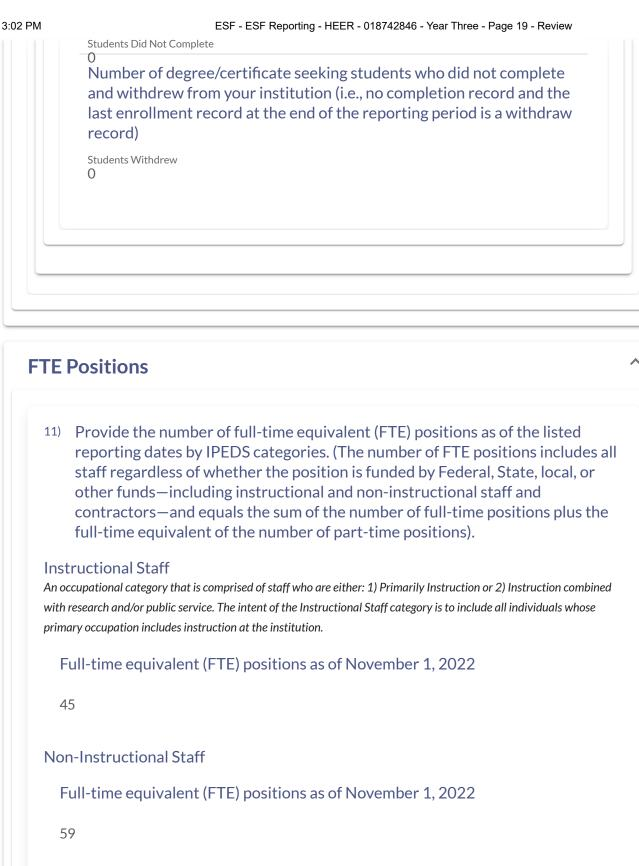
Number of degree/certificate seeking students

Degree/Cert Seeking Students 0

Number of degree/certificate seeking students who completed a program at your institution

 $\begin{array}{c} \text{Students Completed} \\ 0 \end{array}$ 

Number of degree/certificate seeking students who did not complete but were still enrolled at your institution (i.e., last enrollment record at the end of the reporting period is not a withdraw record)



# **Accreditor Approval**

3/23/23,	3:02	PM
----------	------	----

12)	2) Did your institution receive approval from yo distance education after the start of the natio	
a)	Did your institution receive temporary approval from your	No
	primary accreditor to offer distance education?	
b)	Did your institution receive permanent approval from your primary accreditor to offer distance	No
	education?	
c)	Provide the name of your institution's primar temporary and/or permanent approval	y accreditor that provided
	Council on Occupational Education	
d)	Are you accredited by an agency that does not have distance education within its scope of recognition and	No
	therefore relied on COVID-19 flexibilities to offer distance	
	education?	

Website Policies | API Documentation | Glossary | About the Data | Grantee Help | Data Download ED.gov